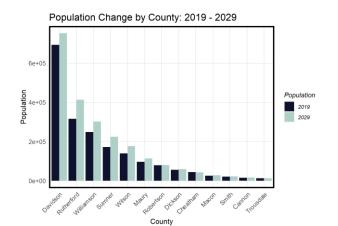
PROBLEM

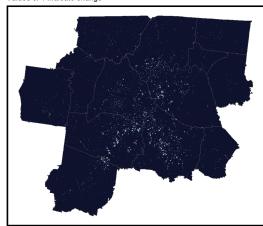


SOLUTION

Forecast development demand in 2029 based on land use change between 2011 to 2019

Land Use Change (2011 to 2019)

Values of 1 indicate change

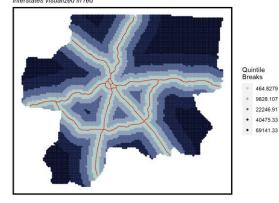


HOW

Aggregate land use, demographic, and built environment data into fishnet of Nashville MSA

Distance to Interstates

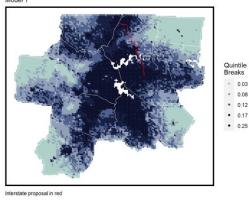
Interstates visualized in red



SUPPLY

Forecast demand based on access to a proposed development scenario

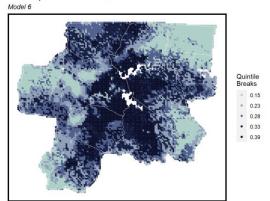
Development Demand in 2029: Predicted Probabilities Model 7



DEMAND

Apply model to probability of change based on population forecasts of Nashville MSA

Development Demand in 2029



MODELING

Measure accuracy and generalizability of development demand predictions

Development Predictions

Threshold of 22% and 32%

